KBMD-240D

MULTI-DRIVE [™]

Variable Speed DC Motor Control For Shunt Wound and PM Motors Patented Overload Circuit

1/100 – 1 Hp @ 115 VAC – 50/60 Hz▲ 1/50 – 2 Hp @ 230 VAC – 50/60 Hz▲

TYPICAL APPLICATIONS

- Conveyors
 Packaging Machines
- Feeders Printing Equipment

STANDARD FEATURES

- Plug-in Horsepower Resistor[®]

 Allows a single model to be used on a wide range of motors.
- Dual Voltage Switch. Used to select AC line voltage operation of 115 or 230V.
- Built-in AC Line Fuse
- MOV Transient Protection (20 JOULE)
- Trimpots: MIN, MAX, IR, CL, ACCEL, DECEL
- PHR Supplied Separately

OPTIONAL FEATURES

- Auxiliary Heatsink (P/N SC-9861). Extends control rating to 1 Hp at 115V and 2 Hp at 230V.
- Forward-Brake-Reverse Switch (P/N SC-9860). Includes switch and prewired dynamic brake resistor.

SPECIFICATIONS

Speed Range (Ratio) 50:1
Load Regulation
(0 - Full Load, 50:1 Speed Range) (% Base Speed) 1*
Line Voltage Regulation
(At Full Load, \pm 15% Line Variation) (% Base Speed) 1/2*
Control Linearity
(% Speed vs. Dial Rotation) 2
CL/Torque Range
(% Full Load) 0 – 200
ACCEL/DECEL Time (Secs.)
MIN Speed Trimpot Range
(% Full Speed) 0 – 30*
MAX Speed Trimpot Range
(% Full Speed) 50 – 120*
Maximum Allowable Ambient Temperature
(At Full Rating, °C/°F) 40/105
*Rating indicated is with Auxiliary Heatsink. Maximum rating without Auxiliary
Heatsink is 1/2 Hp at 115V and 1 Hp at 230V.
* Performance is for 90V PM motors on 115 VAC and 180V PM motors on 230 VAC.



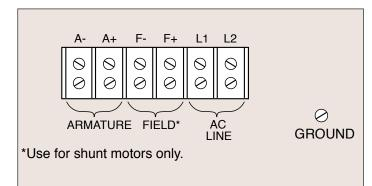
DESCRIPTION

Multi-Drive[™] represents the latest in state-of-the-art design for variable speed DC motor controls. It is rugged and compact is size and is able to handle both 115 and 230V AC line inputs by setting the built-in Dual Voltage Switch. In addition, the single model can be used on a wide range of motors by selecting and inserting the appropriate Plug-in Horsepower Resistor[®].

The standard model, KBMD-240D, controls all motors through ¾ Hp at 115V and 1½ Hp at 230V. By installing the KB Auxiliary Heatsink, the horsepower range is increased to 1 Hp at 115V and 2 Hp at 230V. The versatility of the control is enhanced with the optional Forward-Brake-Reverse Switch Kit.

The electronics for the Multi-Drive[™] consists of KB's patented KBMM[™] speed control module. Its field-proven reliability is confirmed by over 100,000 controls presently in operation. The KBMM[™] module is housed in a rugged metal (not plastic, like other inexpensive drives) enclosure. Keyhole slots facilitate mounting while a readily accessible terminal block simplifies wiring. Included with each control is a detailed instruction and user manual.

WIRING DIAGRAM



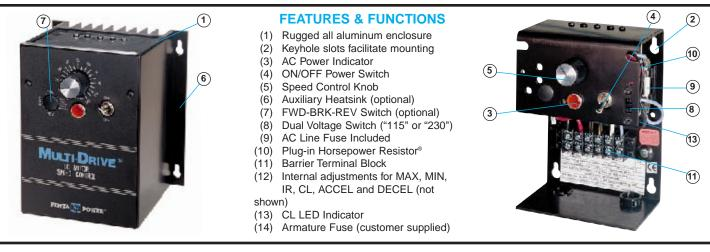
* CE Compliance Requires KBRF-200A RFI Filter

Spec Tech Industrial 203 Vest Ave. Valley Park, MO 63088 Phone: 888 SPECTECH

www.spectechind.com

Email: sales@spectechind.com

38



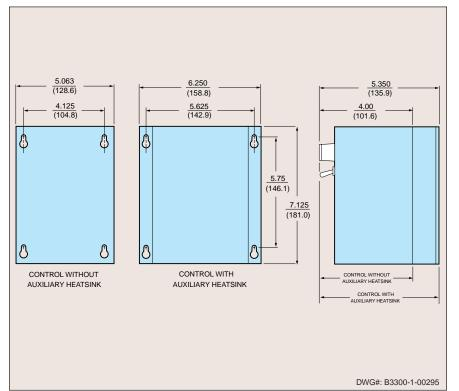
ELECTRICAL RATINGS

			Matar	Rating Without Auxiliary Heatsink			Rating With Auxiliary Heatsink		
Model KB Part Number Number	AC Line Voltage Motor (VAC) ± 15% Voltage (50/60 Hz) (VDC)	Max. AC Load Current (RMS Amps)	Max. DC Load Current (Avg. Amps)	Maximum Horsepower [Hp, (KW)]	Max. AC Load Current (RMS Amps)	Max. DC Load Current (Avg. Amps)	Maximum Horsepower [Hp, (KW)]		
KBMD-240D	9370	115	90 - 130	12.0	8.0	0.75, (0.6)	16.0	11.0	1, (.75)
		230	180	12.0	8.0	1.5, (1.1)	16.0	11.0	2, (1.5)

The Multi-Drive[™] can be converted to the higher rating by installing KB's Auxiliary Heatsink.

The Multi-Drive[™] must be set for either 115V or 230 VAC line voltage input by setting the Dual Voltage Switch to "115" or "230". When the control is set for "115", use only 90 – 130 VDC rated motors. When the control is set for "230", use 180 VDC rated motors.

Field Voltage is 100 VDC with 115 AC line input, and 200 VDC with 230 AC line input.



MECHANICAL SPECIFICATIONS

PLUG-IN HORSEPOWER RESISTOR® CHART

Motor Horsep	Plug-in-Horsepower		
Aramture Voltage 90 – 130 VDC	Armature Voltage 180 VDC	Resistor® Resistance Value (ohms)	
1/100 – 1/50	1/50 – 1/25	1.0	
1/50 – 1/30	1/25 – 1/15	.51	
1/30 – 1/20	1/15 — 1/10	.35	
1/20 - 1/12	1/10 - 1/6	.25	
1/12 - 1/8	1/6 — 1/4	.18	
1/8 – 1/5	1/4 – 1/3	.1	
1/4	1/2	.05	
1/3	3/4	.035	
1/2	1	.025	
3/4*	1½*	.015	
1*	2*	.01	

Must be used with Auxiliary Heatsink.

** For overlapping motor horsepower range use lower value Plug-in Horsepower Resistor®.

© 1998 KB Electronics, Inc.

